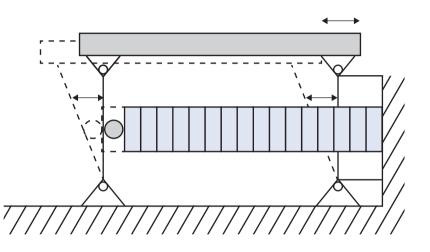
Technology: Piezo Actuators with Guiding and Preload



Simple lever amplification. The point contact decouples shear forces and thus tensile stress on the piezo ceramic

Preloaded and Cased Actuators

Piezoceramic actuators are insensitive to push forces, but must be protected from pulling and shearing stress. A case mechanically decouples lateral forces and insulates contacting. Between the case and the piezo ceramic, a preload can be applied, e.g. by means of a spring, which allows dynamic operation of higher loads.

Flexure Guides Direct Motion and Maintain Stiffness

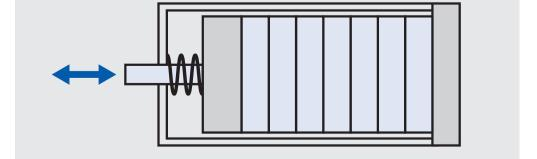
Precise straight motions require the piezo actuator to be embedded in a guide. This is usually a flexure guide, which is frictionless and allows hysteresis-free motion at the possible travel ranges of up to a few millimeters. Ideally this mechanical guiding concept also integrates force decoupling and preloading without an adverse effect on the system stiffness.

Lever Amplification Allows Travel Ranges of up to 1 mm

The displacements of piezo stack actuators are typically up to a few ten millimeters and a few 100 micrometers maximum. The flexure guide can be designed such that it will act like a mechanical lever. This mechanically amplifies the displacement of the piezo actuator and guides it into a different direction, if necessary.

Lever-amplified systems have an extremely demanding design: On the one hand, they are supposed to prevent lateral migration and, on the other, to always guide it in a straight line, even though the lever always leads through a pivot point. Moreover, increasing the travel range is at the cost of stiffness.

The flexure guide can be designed such that further integration does not require any additional guide.



The piezo ceramic stack is mechanically preloaded against the housing by means of a spring. This prevents pull forces, such as the ones caused by the inert mass of the load in dynamic operation



From Stack Actuator to 6-Axis Stage

Integration levels of piezo actuators

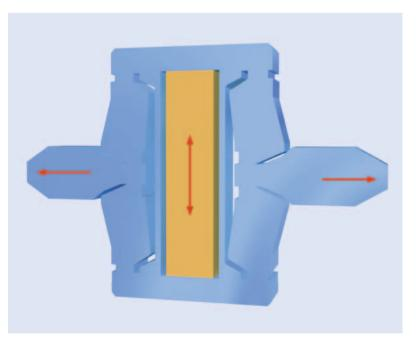
	Stack Actuators	Lever-Amplified Actuators	Positioning Systems
Travel ranges	up to approx. 300 µm	to 1 mm	to 1 mm
Moving axes	one	one	up to 3 linear axes and 3 tip/tilt axes
Sensor technology	optional SGS	optional SGS	SGS or direct measuring capacitive sensors
Linearity	up to 99.8 %	up to 99.8 %	more than 99.9 %
Guiding	none	flexure joints for tilts <10°	flexure joints for tilts <2°
Space requirement	low	low	depending on configuration
Price	low	low	depending on configuration
Integration effort	average	low	low

PiezoMove[®] OEM Flexure Actuators with Built-In Guiding

PiezoMove® actuators combine guided motion with long travel ranges of up to 1 mm and provide precision in the 10 nanometer range if ordered with the position sensor option. Their high-precision, frictionless flexure guides achieve very high stiffness and excellent straightness of motion. This makes them easier to handle than a simple piezo actuator, but still keeps them extremely compact. The number and size of the piezo actuators used determine stiffness and force generation.

These features, their small dimensions and cost-efficient design make PiezoMove® flexure actuators suitable in particular for OEM applications. For open-loop applications, versions without sensors are available.

In addition to the standard steel models, special invar and nonmagnetic versions are available on request.



This lever mechanism with flexure guides transforms the actuator travel range (vertical) to an even, straight motion (horizontal)



Headquarters

GERMANY

Physik Instrumente (PI)

GmbH & Co. KG Auf der Roemerstrasse 1 76228 Karlsruhe Phone +49 721 4846-0 Fax +49 721 4846-1019 info@pi.ws www.pi.ws

PI miCos GmbH

Freiburger Strasse 30 79427 Eschbach Phone +49 7634 5057-0 Fax +49 7634 5057-99 info@pimicos.com www.pi.ws

PI Ceramic GmbH

Lindenstrasse 07589 Lederhose Phone +49 36604 882-0 Fax +49 36604 882-4109 info@piceramic.com www.piceramic.com

© Physik Instrumente (PI) GmbH & Co. KG All contents, including texts, graphics, data etc., as well as their layout, are subject to copyright and other protective laws. Any copying, modification or redistribution in whole or in parts is subject to a written permission of PI.

Although the information in this document has been compiled with the greatest care, errors cannot be ruled out completely. Therefore, we cannot guarantee for the information being complete, correct and up to date. Illustrations may differ from the original and are not binding. PI reserves the right to supplement or change the information provided without prior notice.

Subsidiaries

USA (East) & CANADA	USA (West) & MEXICO	
PI (Physik Instrumente) L.P.	PI (Physik Instrumente) L.P.	
Auburn, MA 01501	Irvine, CA 92620	
www.pi-usa.us	www.pi-usa.us	
USA (San Francisco Bay Area)	UK & IRELAND	
PI (Physik Instrumente) L.P.	PI (Physik Instrumente) Ltd.	
Sausalito, CA 94965	Cranfield, Bedford	
www.pi-usa.us	www.physikinstrumente.co.uk	
ITALY	NETHERLANDS	
Physik Instrumente (PI) S. r. l.	PI Benelux B.V.	
Bresso	Sint-Oedenrode	
www.pionline.it	www.pi.ws/benelux	
•		
FRANCE	SPAIN	
PI France SAS	Micos Iberia S.L.	
Aix-en-Provence	Vilanova i la Geltrú	
www.pi.ws	www.pimicos.es	
JAPAN		
PI Japan Co., Ltd.	PI Japan Co., Ltd.	
Tokyo	Osaka	
www.pi-japan.jp	www.pi-japan.jp	
CHINA		
Physik Instrumente	Physik Instrumente	
(PI Shanghai) Co., Ltd.	(PI Shanghai) Co., Ltd.	
Shanghai	Beijing	
www.pi-china.cn	www.pi-china.cn	
SOUTHEAST ASIA	TAIWAN	
PI (Physik Instrumente)	Physik Instrumente (PI)	
Singapore LLP	Taiwan Ltd.	
Singapore	Taipei	
www.pi-singapore.sg	www.pi-taiwan.com.tw	
For ID / MY / PH / SG /TH / VNM	-	
KOREA		
PI Korea Ltd.		
Seoul		

www.pikorea.co.kr